BMC Cardiovascular Disorders

Research article

Risk-taking attitudes and their association with process and outcomes of cardiac care: a cohort study

Kathryn M King^{*1}, Colleen M Norris², Merril L Knudtson³ and William A Ghali⁴

Address: ¹Centre for Health and Policy Studies, Department of Community Health Sciences, University of Calgary, ²Faculty of Nursing, University of Alberta, Alberta, Canada, ³Division of Cardiology, University of Calgary, Calgary, Alberta, Canada and ⁴Centre for Health and Policy Studies, Department of Community Health Sciences, University of Calgary, Calgary, Alberta, Canada

Email: Kathryn M King* - kingk@ucalgary.ca; Colleen M Norris - colleen.norris@ualberta.ca; Merril L Knudtson - mknudtson@shaw.ca; William A Ghali - wghali@ucalgary.ca

* Corresponding author

Published: 6 August 2009

BMC Cardiovascular Disorders 2009, 9:36 doi:10.1186/1471-2261-9-36

This article is available from: http://www.biomedcentral.com/1471-2261/9/36

© 2009 King et al; licensee BioMed Central Ltd.

This is an Open Access article distributed under the terms of the Creative Commons Attribution License (<u>http://creativecommons.org/licenses/by/2.0</u>), which permits unrestricted use, distribution, and reproduction in any medium, provided the original work is properly cited.

Abstract

Background: Prior research reveals that processes and outcomes of cardiac care differ across sociodemographic strata. One potential contributing factor to such differences is the personality traits of individuals within these strata. We examined the association between risk-taking attitudes and cardiac patients' clinical and demographic characteristics, the likelihood of undergoing invasive cardiac procedures and survival.

Methods: We studied a large inception cohort of patients who underwent cardiac catheterization between July 1998 and December 2001. Detailed clinical and demographic data were collected at time of cardiac catheterization and through a mailed survey one year post-catheterization. The survey included three general risk attitude items from the Jackson Personality Inventory. Patients' (n = 6294) attitudes toward risk were categorized as risk-prone versus non-risk-prone and were assessed for associations with baseline clinical and demographic characteristics, treatment received (i.e., medical therapy, coronary artery bypass graft (CABG) surgery, percutaneous coronary intervention (PCI)), and survival (to December 2005).

Results: 2827 patients (45%) were categorized as risk-prone. Having risk-prone attitudes was associated with younger age (p < .001), male sex (p < .001), current smoking (p < .001) and higher household income (p < .001). Risk-prone patients were more likely to have CABG surgery in unadjusted (Odds Ratio [OR] = 1.21; 95% Cl 1.08–1.36) and adjusted (OR = 1.18; 95% Cl 1.02–1.36) models, but were no more likely to have PCI or any revascularization. Having risk-prone attitudes was associated with better survival in an unadjusted survival analysis (Hazard Ratio [HR] = 0.78 (95% Cl 0.66–0.93), but not in a risk-adjusted analysis (HR = 0.92, 95% Cl 0.77–1.10).

Conclusion: These exploratory findings suggest that patient attitudes toward risk taking may **contribute to** some of the documented differences in use of invasive cardiac procedures. An awareness of these associations could help healthcare providers as they counsel patients regarding cardiac care decisions.

Open Access



Received: 3 July 2009 Accepted: 6 August 2009

Background

Prior work has revealed that there are differences in utilization of cardiac care and outcomes based on patient sex or gender [1-9], ethnicity [10-12], socioeconomic status [11,13-16], as well as geography (place of residence) [9,11,17-19]. Some have also speculated that patient preferences and approaches to decision-making are factors that contribute to the above mentioned differences [12,20-22]. Attitude toward risk-taking is a potentially interesting variable that could influence cardiac patients' preferences and approaches to decision-making, and in turn, be associated with their care and outcomes. Prosser and colleagues [23], for example, demonstrated that attitudes toward risk-taking were associated with the treatment decisions of patients with multiple sclerosis. Those who had risk-prone attitudes were less likely to adhere to a particular treatment regimen than patients who were non-risk-prone. Ayanian and Epstein [24] studied cardiac patients undergoing exercise testing to determine if potential gender differences risk-prone attitudes were associated with care decisions. They found that while there were no significant differences in the cardiac care decisions of men and women, men were more likely than women to have risk-prone attitudes. The investigators concluded that health researchers need to further explore the potential role of patients' attitudes about risk in decision-making around the use of coronary procedures.

Since the behaviour of individuals can be influenced by their beliefs about risk [25], it is possible that patients' attitudes about risk contribute to their decisions regarding health-related decisions and ultimately to their health outcomes. Indeed, Prospect Theory suggests that a person making a decision regarding treatment for coronary artery disease (e.g., medical therapy, percutaneous coronary intervention (PCI), or coronary artery bypass graft (CABG) surgery), for example, would weigh alternatives that involve certain risks relative to a particular goal (e.g., desire to be pain free) [26,27]. Decisions about healthcare inherently involve risk; exposing oneself to uncertain outcomes plays a key role in characterizing risk-taking [28]. Making such a treatment decision thus involves weighing elements of risk such as side effects in the case of medical therapy, or long-term recovery and potential harm in the case of CABG surgery. From the perspective of a cardiac patient, if the goal is very important, one might be willing to take significant risks to achieve that goal [27]. Yet, data from our group suggests that more than 4% of coronary angiography patients may refuse revascularization procedures (i.e., either PCI or CABG surgery) [29]. A person's attitude toward risk may thus help to explain healthcare utilization and outcomes [30]. Given that cardiac interventions are aimed at extending and improving quality of life (important goals), we hypothesized that possessing risk-prone attitudes could be associated with an individual deciding, with their physician, to undergo a coronary procedure (i.e., PCI, CABG surgery), and ultimately with survival.

Methods

Main Analytical Goal

We aimed to examine the associations between patients' demographic and baseline clinical characteristics, decision-making about receipt of cardiac revascularization procedures, and subsequent outcomes. The global focus of investigation was to explore the relationship between patients' risk-taking personality traits and their likelihood of undergoing cardiac procedures, and subsequent survival. To achieve this overriding goal, we needed to examine a number of inter-related associations depicted in Figure 1: (A) between patients' clinical characteristics and the risk-taking personality trait, (B) between clinical characteristics and receipt of coronary revascularization procedures, (C) between the risk-taking personality trait and receipt of coronary revascularization procedures, (D) between clinical characteristics and survival, (E) between the risk-taking personality trait and survival, and (F) also between the receipt of coronary revascularization procedures (versus medical therapy) and survival.

Study Sample

The Alberta Provincial Project for Outcome Assessment in Coronary Heart Disease (APPROACH) is a clinical database initiative that produces detailed clinical data for all residents of Alberta, Canada undergoing cardiac catheterization in the province since 1995 [31]. The inception point for our cohort is undergoing cardiac catheterization. Thereafter, some patients receive only medical therapy, while others undergo revascularization with PCI or CABG surgery. Many (but not all) patients who are judged to be amenable to PCI undergo that procedure immediately at the same procedural sitting. This is particularly true for patients with ST elevation MI and acute coronary syndromes, but also happens in some stable angina patients. Those who undergo CABG surgery, meanwhile, would have that procedure scheduled after the results of cardiac catheterization had been reviewed by a cardiac surgeon.

One year following cardiac catheterization, patients are routinely surveyed by mailed questionnaire for collection of patient-centred data. This database represents a rich resource for studying factors related to utilization and outcomes of cardiac procedures. The APPROACH study protocol is approved annually by the Ethics Review Boards of the Universities of Calgary and Alberta and conforms to the Declaration of Helsinki.

Main Variable of Interest – Risk Attitude

Patients registered in the APPROACH database between July 1, 1998 and December 31, 2001 were surveyed one

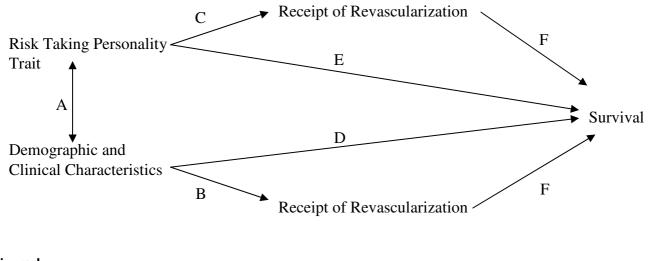


Figure I Conceptual Model to Guide Analysis.

year following their cardiac catheterization for assessment of their general (as opposed to domain specific) attitudes toward risk taking. There is considerable debate in the literature regarding measurement of risk-attitude, and specifically whether it is a general or domain-specific attribute. However, given that there is no 'gold standard' for measuring health risk attitude we, like Ayanian and Epstein [24], chose to measure general risk attitudes using the following items from the Jackson Personality Inventory: (1) "Taking risks does not bother me if the gains involved are high", (2) "I enjoy taking risks", and (3) "People have told me that I seem to enjoy taking chances" [32]. Patients were asked to respond to each item using a five point Likert scale (disagree strongly, disagree somewhat, not sure, agree somewhat, agree strongly).

Other Variables

Demographic and clinical variables recorded in the APPROACH database at the time of cardiac catheterization include age, sex, congestive heart failure (CHF), peripheral vascular disease (PVD), chronic pulmonary disease, cerebrovascular disease, elevated creatinine (\geq 200 mmol/L), renal dialysis, diabetes, hypertension, hyperlipidemia, liver/gastrointestinal disease, malignancy/metastatic disease, prior myocardial infarction (MI), prior PCI, prior CABG surgery, prior thrombolytic therapy for MI, and smoking status (categorized as 'never', 'former', or 'current'). The indication for catheterization is recorded in one of four categories - MI within 8 weeks of catheterization, stable angina, unstable angina, or other (e.g., arrhythmias). Extent of coronary disease is recorded through documentation of coronary vessels with greater than or equal to 70% stenosis. Left ventricular ejection fraction is graded into 6 categories: < 20%, 20–34%, 35– 50%, > 50%, ventriculogram not done (usually because of renal insufficiency or severely depressed cardiac function), and missing. The occurrence of revascularization procedures received within a year after catheterization is also recorded [31]. Cardiovascular team members at treatment hospitals have access to the database and prospectively enter data regarding receipt of revascularization. A survey offered at one year following cardiac catheterization also provides an opportunity to obtain more detailed sociodemographic data including household income.

Mortality (survival) data were gathered through semiannual merging with records from the Alberta Bureau of Vital Statistics. Follow-up of patients was assessed through to December 31, 2005 (ranging from 4 to 7.5 years following cardiac catheterization and 3 to 6.5 years following completion of the survey).

Data Analysis

Like Ayanian and Epstein [24], we assigned an ordinal scoring structure to the responses to the risk-taking items from the Jackson Personality Inventory. Each item was scored individually, assigning scores from +2 (agree strongly) to -2 (disagree strongly) with 0 representing 'not sure'. The Cronbach alpha for these questions was 0.84 in our data indicating very good internal reliability. We then followed the analysis approach used by Ayanian and Epstein [24] and averaged the available scores of the three items and dichotomized the summary variable as risk-prone (if score > 0) and non-risk-prone (if score \leq 0). This dichotomization was judged appropriate based on a conceptual consideration of the 3 questions that constitute

our risk measure, and also on the basis of exploration of the relationship between ordinally-scaled scores of -2, -1, 0, 1, and 2 in relation to use of CABG surgery after cardiac catheterization. We verified the appropriateness of our approach to averaging risk scores across items by performing a sensitivity analysis that averaged z-scores (rather than actual question scores) across items. This latter analysis yielded results virtually identical to those of our main analysis, thus leading us to only present the simpler main analysis based on the average of actual question scores.

The dichotomized composite risk variable was analyzed in our bivariate and multivariable analyses. Student t-tests and Chi-square tests were used as appropriate to compare the characteristics (demographic, clinical) and treatment methods (medical, PCI, CABG surgery) of survey responders versus non responders. Similar tests were used to compare patients who were identified as having risk-prone versus non-risk-prone attitudes. We used multiple logistic regression to identify demographic and clinical variables independently associated with risk-prone attitudes (see Figure 1, association A) and also to compare risk-adjusted use of revascularization procedures in risk-prone versus non-risk-prone patients (see Figure 1, associations B and C). We then used Kaplan-Meier plots and a Cox proportional hazards model to compare crude and risk-adjusted survival, respectively, of persons with risk-prone versus non-risk-prone attitudes (see Figure 1, associations D, E and F). Finally, we undertook additional sensitivity analyses in which we recoded the risk scores into three categories: risk-prone (mean item score > +0.5, risk-neutral (mean item score -0.5 to + 0.5) and risk-averse (mean item score < -0.5) and repeated the unadjusted logistic regression and Cox proportional hazards models described above. SPSS™ version 12 (Chicago, Illinois) was used to analyze the data.

Results

Specifications of Study Sample

Among surveys sent to 11841 living patients with coronary artery disease (CAD) one year following their cardiac catheterization, 2891 did not respond, 141 were unable to complete, and 2391 did not wish to complete the survey (i.e., they were unwilling to participate or asked to be removed from the study). This left 6490 patients who returned surveys. A number of patients (n = 243) did not respond to all three of the risk items. We excluded those patients who responded to only one of the three risk items. When the patient responded to two of the three items (n = 47), we calculated the mean score and included it in our analysis. Thus 6294 patients returned surveys sufficiently complete to include in our analysis, rendering a 55% useable response rate.

Patients who returned the surveys differed somewhat from those who did not, for the following clinical variables: CHF (10.2% for responders versus 12.1% for nonresponders, p = .001), PVD (7.6% vs. 8.7%, p = 0.021), pulmonary disease (9.7% vs. 10.7%, p = 0.049), renal disease (1.4% vs. 2.6%, p < 0.001), diabetes (17.1% vs. 23.4%, p < 0.001), hypertension (54.9% vs. 57.2%, p = 0.008), hyperlipidemia (62.1% vs. 64.6%, p = 0.004), Liver/GI disease (3.9% vs. 3.2%, p = 0.044), previous malignancy (4.0% vs. 2.5%, p < 0.001), prior MI (46.0% vs. 54.2%, p < 0.001), former smoker (53.0% vs. 50.9%, p < 0.018), as well as current smoker at baseline (21.9% vs. 33.5%, p < 0.001).

The distribution of the Jackson Personality Inventory risk attitude item scores and the mean scores are presented in Figure 2. After dichotomizing the mean score, as described in the Methods, 45% of patients were categorized as having risk-prone attitudes.

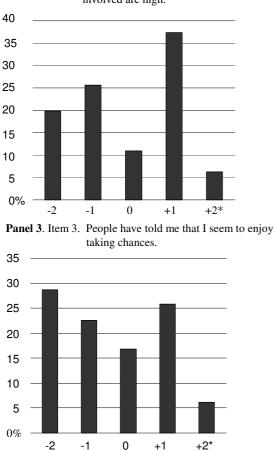
Patient Characteristics and their Associations with Risk Attitudes

As seen in Table 1, patients with risk-prone attitudes were on average younger and more likely to be male. The riskprone patients were more likely to have hyperlipidemia and to be current smokers at baseline and less likely to have chronic pulmonary disease and hypertension than those with non-risk-prone attitudes. Patients with riskprone attitudes were more likely to have 3-vessel disease while patients with non-risk-prone attitudes were slightly more likely to have single vessel disease than their counterparts. Finally, patients with risk-prone attitudes were more likely to have a higher household income than those with non-risk-prone attitudes.

We examined the variables seen in Table 1 in logistic regression models, to identify independent associations of demographic and clinical characteristics with risk-prone attitudes in the study sample. Table 2 (first set of columns) reveals that younger age, current smoking at baseline, having unstable angina, having 3-vessel disease, and higher household income were significantly associated with having risk-prone attitudes. Notably, those who had risk-prone attitudes were nearly twice as likely to report having a household income of greater than or equal to \$70,000 (CAN) per year than those who had non-risk prone attitudes. Finally, female sex was negatively associated with having risk-prone attitudes.

Associations Between Risk Attitudes and Receipt of Revascularization

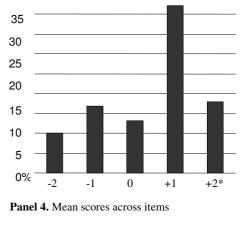
Variables associated with receipt of any revascularization procedure over the year following index cardiac catheterization (Table 2, middle columns) included hyperlipidemia, myocardial infarction or unstable angina as the

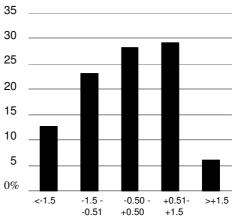


Panel 1. Item 1. Taking risks does not bother me if the gains involved are high.

Panel 2. Item 2. I enjoy taking risks.

40





* -2 disagree strongly, -1 disagree somewhat, 0 not sure, +1 agree somewhat, +2 agree strongly

Figure 2 Distribution of Ratings for Jackson Personality Inventory Risk Attitude Items and Mean Scores Across Items.

indication for cardiac catheterization, and 2- or 3-vessel or left main coronary disease. Variables associated with a decreased likelihood of having any revascularization procedure included increasing age, PVD, renal dialysis, prior MI, prior CABG surgery and low ejection fraction. In this adjusted model, having risk-taking attitudes were not associated with receipt of any revascularization procedure. However, in models for receipt of CABG surgery, PCI, or any revascularization procedure (see Table 3), patients who had risk-prone attitudes were more likely to have received CABG surgery than those who had non-riskprone attitudes in both unadjusted and adjusted (for all variables shown in Table 1) models. The corresponding odds ratios were 1.21 (95% Confidence Interval [CI] 1.08-1.36) for the unadjusted model and 1.18 (95% CI 1.02–1.36) for the adjusted model.

Associations Between Risk Attitudes and Survival

Figure 3 presents a Kaplan-Meier plot of survival in riskprone versus non-risk-prone patients. Using the date of cardiac catheterization as time zero in the survival analysis, we found that having risk-prone attitudes was associated with better survival over the follow up period, which for some patients was as long as 7.5 years (estimated survival at 7.5 years: 89% for the risk-prone group versus 85% for the non-risk-prone group; log rank test 8.02, p =0.005). We also used Cox proportional hazards regression models to examine the unadjusted and adjusted relative risk of death in patients who had risk-prone versus nonrisk-prone attitudes. The unadjusted models revealed the hazard ratio for death in patients with risk-prone attitudes was 0.78 (95% CI 0.66–0.93). When we adjusted for all the characteristics shown in Table 1, the corresponding

Table I: Demographic and clinical characteristics of sample

Variable	Risk-Prone Attitudes	Ν	Non-Risk-Prone Attitudes	Ν	P
Age (years) – Mean	61.86	(2827)	64.29	(3467)	< 0.001
Sex					< 0.001
Female	20.6%	(582)	30.8%	(1068)	
Male	79.4%	(2245)	69.2%	(2399)	
Congestive Heart Failure	9.6%	(270)	10.8%	(373)	0.12
Peripheral Vascular Disease	7.3%	(206)	7.7%	(266)	0.56
Chronic Pulmonary Disease	8.8%	(249)	10.4%	(361)	0.03
Cerebrovascular Disease	5.4%	(152)	6.5%	(225)	0.06
Elevated Creatinine	1.5%	(42)	1.3%	(46)	0.59
Renal Dialysis	0.9%	(25)	0.8%	(27)	0.65
Diabetes Mellitus	16.8%	(475)	17.1%	(593)	0.75
Hypertension	52.8%	(1494)	56.5%	(1958)	0.01
Hyperlipidemia	63.7%	(1801)	61.1%	(2118)	0.03
Liver/GI*	3.7%	(105)	4.0%	(139)	0.55
Malignancy	3.9%	(109)	4.1%	(143)	0.59
Prior MI*	46.2%	(1306)	45.5%	(1579)	0.61
Prior PCI*	8.0%	(225)	8.0%	(276)	0.99
Prior CABG* Surgery	6.9%	(195)	7.6%	(264)	0.28
Prior Lytic Therapy	4.8%	(135)	4.1%	(143)	0.21
Former Smoker	53.7%	(1517)	52.3%	(1813)	0.28
Current Smoker	24.1%	(680)	20.2%	(702)	< 0.001
Clinical Indication		()		()	0.06
Stable Angina	39.4%	(1114)	37.1%	(1286)	
Myocardial Infarction	27.9%	(790)	27.1%	(939)	
Unstable Angina	25.3%	(714)	28.0%	(972)	
Other	7.4%	(209)	7.8%	(270)	
Duke Category					0.02
I-vessel disease	18.0%	(508)	20.3%	(703)	
2-vessel disease	38.3%	(1082)	38.0%	(1316)	
3-vessel disease	34.5%	(975)	32.0%	(1109)	
left main	8.7%	(247)	8.8%	(304)	
missing	0.5%	(15)	1.0%	(35)	
Ejection Fraction					0.20
>50%	67.9%	(1920)	66.1%	(2293)	
35–50%	21.1%	(579)	22.0%	(762)	
20–34%	4.6%	(131)	4.4%	(153)	
<20%	0.7%	(21)	0.5%	(18)	
not done do to instability	3.3%	(94)	4.2%	(145)	
missing	2.3%	(64)	2.8%	(96)	
Household Income	2.576	(-))	2.0/6	(,,,,,,,,,,,,,,,,,,,,,,,,,,,,,,,,,,,,,,	< 0.001
<\$20,000	13.2%	(374)	17.6%	(611)	
\$20,000-34,999	21.2%	(598)	25.0%	(867)	
\$35,000-49,999	15.9%	(450)	14.2%	(494)	
\$50,000-69,999	14.4%	(406)	12.7%	(440)	
≥ \$70,000	20.8%	(588)	11.4%	(395)	
Missing	14.5%	(411)	19.0%	(660)	

*GI = gastrointestinal, MI = myocardial infarction, PCI = percutaneous coronary intervention, CABG = coronary artery bypass graft

hazard ratio was 0.92 (95% CI 0.77–1.09). When we further adjusted this model for all characteristics shown in Table 1*and* treatment received, the hazard ratio for death in patients with risk-prone attitudes was similar at 0.93 (95% CI 0.79–1.11). The apparent protective association of risk-prone attitude with survival thus became statistically insignificant after controlling for the clinical and demographic variables. However, the effect was not changed when controlling also for treatment received. Thus clinical and demographic variables, and not treatment choice, influence the association between having risk-prone attitudes and survival.

Association Between Other Patient Characteristics, Treatment Received and Survival

Our analysis focused on risk-prone attitudes, but as seen in Table 2 (last columns) we also found that a number of clinical factors were independently associated with sur-

Clinical Variable	Association with Risk-prone Attitude		Association with Any Revascularization	Δ	Association with Survival			
Main Variable of	OR	95% CI	OR	95% CI	RR	95% CI		
Interest Risk-prone			1.12	0.97-1.28	0.92	0.77-1.10		
(versus Non-Risk-			1.12	0.77 1.20	0.72	0.77 1.10		
Prone)								
Other Variables in								
Model								
Age	0.98	0.98–0.99	0.99	0.98–0.99	1.06	1.05–1.07		
(10-year increments)								
Female Sex	0.68	0.60-0.77	0.90	0.76-1.07	0.82	0.67-1.01		
Congestive Heart	1.02	0.84–1.23	0.81	0.64–1.04	1.44	1.15-1.80		
Failure Peripheral Vascular	1.09	0.89–1.32	0.77	0.60–0.98	1.44	1.13–1.84		
Disease								
Chronic Pulmonary Disease	0.91	0.76–1.08	0.80	0.64–1.00	1.16	0.92-1.50		
Cerebrovascular	0.97	0.78-1.21	0.90	0.69-1.18	1.46	1.13-1.90		
Disease								
Elevated Creatinine	1.30	0.80-2.12	1.41	0.76–2.62	1.60	1.02-2.52		
Renal Dialysis	1.01	0.54–1.88	0.33	0.17–0.66	2.17	1.19-3.97		
Diabetes Mellitus	1.04	0.90-1.19	0.88	0.74–1.05	1.51	1.24–1.83		
Hypertension	0.94	0.85-1.05	0.94	0.82-1.08	0.99	0.84-1.19		
Hyperlipidemia	1.04	0.94-1.16	1.25	1.08–1.44	0.73	0.61–0.87		
Liver/GI*	1.04	0.80-1.36	1.25	0.87-1.81	1.14	0.80-1.62		
Malignancy	1.05	0.81-1.37	0.95	0.68-1.32	1.97	1.47–2.64		
Prior MI*	1.02	0.89–1.16	0.68	0.57–0.80	1.34	1.09-1.64		
Prior PCI*	1.01	0.83-1.22	1.18	0.93-1.50	0.94	0.70-1.26		
Prior CABG* Surgery	0.88	0.71–1.07	0.26	0.21–0.33	1.04	0.79–1.36		
Prior Lytic Therapy	1.14	0.88-1.47	1.14	0.80-1.62	1.06	0.72-1.57		
Former Smoker	0.99	0.89-1.10			1.28	1.07–1.52		
Current Smoker	1.15	1.01–1.31	1.07	0.93–1.23	1.48	1.19–1.84		
Clinical Indication								
Stable Angina	1.00		1.00		1.00			
(reference)	0.01	0 70 1 07	2.74	224.225	0.00	0.70		
Myocardial Infarction	0.91	0.78-1.07	2.74	2.24-3.35	0.92	0.72-1.18		
Unstable Angina	0.88	0.77-0.99	2.01	1.70-2.39	0.92	0.73-1.16		
Other	0.99	0.80–1.22	0.96	0.72-1.28	1.33	0.99–1.77		
Duke Category								
I-vessel disease	1.00		1.00		1.00			
(reference)								
2-vessel disease	1.10	0.94–1.28	96.72	68.41–136.73	0.18	0.87–1.60		
3-vessel disease	1.26	1.07–1.49	161.60	112.62-231.88	1.54	1.14-2.10		
left main	1.22	0.98-1.53	296.26	193.95-452.55	1.43	0.96-2.12		
missing	0.61	0.32-1.17	20.49	10.09–41.60	2.07	0.92–4.67		
Ejection Fraction								
> 50% (reference)	1.00		1.00		1.00			
35-50%	0.91	0.80-1.04	1.10	0.93-1.31	1.49	1.20-1.84		
20–34%	1.01	0.77-1.32	0.57	0.42078	3.13	2.35-4.16		
< 20%	1.26	0.64-2.43	0.35	0.16-0.77	3.83	2.10-6.99		
not done do to instability	0.75	0.56–0.99	1.04	0.72-1.50	2.09	1.55–3.01		
missing	0.84	0.59–1.18	1.72	1.08–2.77	1.64	0.98–2.59		
Household Income			1.00		1.00			
< \$20,000	1.00		1.00		1.00			
(reference)	1.07	000 100	0.00		0 70			
\$20,000–34,999	1.07	0.90-1.26	0.99	0.80-1.22	0.79	0.63-1.01		

Table 2: Associations Between Patient Demographic and Clinical Characteristics with Outcomes of Interest

Page 7 of 12 (page number not for citation purposes)

\$35,000-49,999	1.32	1.09–1.59	1.03	0.81-1.31	0.82	0.62-1.09
\$50,000–69,999	1.25	1.02-1.52	1.17	0.90-1.52	0.53	0.67–0.78
≥ \$70,000	1.94	1.59-2.34	1.21	0.94-1.58	0.73	0.51-1.04
Missing	0.97	0.81-1.16	1.12	0.89–0.42	0.74	0.57–0.95
Treatment Received						
Medical Therapy (reference)					1.00	
CABG Surgery					0.53	0.41-0.68
PCI					0.64	0.51-0.80

*GI = gastrointestinal, MI = myocardial infarction, PCI = percutaneous coronary intervention, CABG = coronary artery bypass graft

vival up to 7.5 years from baseline. Significant variables associated with survival were hyperlipidemia (HR = 0.73, 95% CI 0.61–0.86), and household income (HR = 0.53, 95% CI 0.67–0.78 for income \$50,000–69,999). Characteristics associated with increased risk of death were: increasing age, CHF, PVD, cerebrovascular disease, elevated creatinine, renal dialysis, diabetes mellitus, malignancy, prior MI, former or current smoking at baseline, having 3-vessel disease, as well as having a low ejection fraction. Not surprisingly, receipt of revascularization procedures were associated with enhanced survival (HR = 0.53, 95% CI 0.41–0.68 for CABG surgery and HR = 0.64, 95% CI 0.51–0.80 for PCI).

Sensitivity Analysis with a Three-Level Risk Variable

We undertook a sensitivity analysis of our findings for which we recoded the risk scores into three categories: risk-prone (mean item score > +0.5, risk-neutral (mean item score -0.5 to + 0.5) and risk-averse (mean item score < -0.5). Findings were generally similar to those of the dichotomized risk analysis. Using risk-averse patients as the reference group, patients with risk-prone attitudes and risk-neutral attitudes were more likely to have CABG surgery (OR = 1.31, 95% CI 1.15–1.50 for risk-prone; and OR = 1.15, 95% CI 0.99–1.33 for risk-neutral, respectively). Having risk-prone attitudes or risk-neutral attitudes were, meanwhile, not associated with receipt of PCI (OR = 0.99, 95% CI 0.88–1.12; and OR = 0.95, 95% CI = 0.83–1.07, respectively). There was a trend for risk-prone patients to have a reduced likelihood of mortality (HR = 0.85, 95% CI 0.70–1.04) whereas having risk-neutral-attitudes was not associated with mortality (HR = 0.98, 95% CI 0.80– 1.20). Again, the findings were generally similar to those when the risk attitude scores were dichotomized, but provide additional insight in demonstrating a 'dose-response' effect – i.e., the effect was enhanced as risk attitude scores increased.

Discussion

We have examined, using the framework presented in Figure 1, the relationships between patient characteristics (including risk taking personality trait) and the receipt of coronary revascularization, and survival. These exploratory analyses revealed that having risk-prone attitudes is associated with particular baseline patient characteristics and treatment received. Somewhat paradoxically, having risk-prone attitudes (as measured by three items from the Jackson Personality Inventory [32]) is associated with undertaking higher risk activities such as smoking at baseline and having CABG surgery (versus PCI or medical therapy). Yet, risk-prone patients did not have worse survival over 7.5 years after cardiac catheterization. In fact, they had better survival in unadjusted analyses, and a statistically insignificant hazard ratio below 1.0 in risk-adjusted survival analyses.

Table 3: Treatment received within one year following index cardiac catheterization for risk-prone versus non-risk-prone patients (reference group)

Variable	Risk-Prone Attitudes	Ν	Non-Risk-Prone Attitudes	Ν	Unadjusted OR for procedure for risk- prone versus non- risk-prone (95% CI)	Adjusted* OR for procedure for risk- prone versus non- risk-prone (95% CI)
Any Revascularization	51.2%	(1241)	48.8%	(1185)	1.20 (1.09–1.33)	1.12 (0.97–1.28)
CABG [†] surgery	57.0%	(931)	43.0%	(701)	1.21 (1.08–1.36)	1.18 (1.02–1.36)
PCI [†]	52.7%	(1282)	47.3%	(1150)	1.04 (0.93–1.15)	0.97 (0.85–1.09)

*The ORs presented here are adjusted for all variables listed in Table 1.

[†] CABG = coronary artery bypass graft, PCI = percutaneous coronary intervention

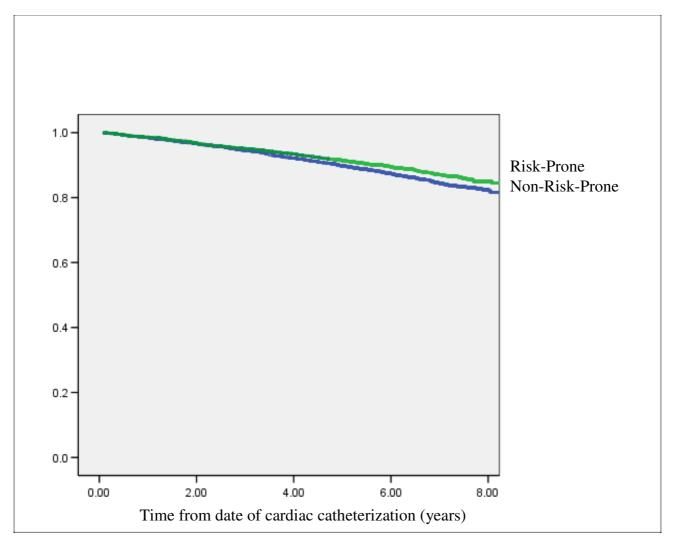


Figure 3 Kaplan-Meier Plot for Survival Based on Risk Attitudes (risk-prone versus non-risk-prone).

Inherent in considering the notion of risk is recognizing that there must be some perception of real or potential harm [25,33]. Psychologists identify that different patterns and processes of decisions are due to differences in the subjective understanding of the decision content and evaluation of the potential outcomes (i.e., risk assessment) [34-36]. Jacobs [37] for example, contends that the general public are more willing to accept 'voluntary risks' such as cigarette smoking than 'involuntary risks' such as pesticides on food, though both can be considered 'risky'. The personal importance of a decision, the familiarity with the content, and the duration of possible outcomes will influence the degree to which personal attitudes (i.e., risk-prone versus non-risk-prone) enter into the decision making process.

Possessing risk-prone attitudes has long been considered a detrimental attribute that negatively influences patients' health-related behaviors as well as their acceptance of health promoting and disease preventing recommendations [25,33,37,38]. Yet, Lantz et al.[39] suggest that individual health-risk behaviours play a stronger role in explaining health outcomes than do other variables, such as income. Based on our findings of favorable associations with risk-prone attitudes, we postulate that there may be positive aspects to having risk-prone attitudes that may, for example, enable people to succeed socially and financially, and that may lead to improved health outcomes. In the context of having CAD, possessing risk-prone attitudes may render people more prone to accepting the risk of having CABG surgery, for example. These findings may ultimately be of relevance to healthcare providers and health system administrators. From a provider perspective, having an awareness of the patient's risk-taking attitudes in the context of health decisionmaking could inform how they (the providers) proceed with involving patients in healthcare decisions. As reviewed by Entwistle and Watt [40] and drawing on a perspective of 'informed choice', the patient's risk-taking preferences are highly pertinent as they undergo the cognitive and emotional information processing necessary to make health decisions. Indeed, if the provider is aware of the patient's risk-taking preferences, then the manner with which information is shared can be appropriately tailored to be of greater assistance to the patient. In this regard, the growing body of literature on optimal approaches to framing risk of both active and passive decisions in healthcare (e.g., to undergo versus forego a treatment) becomes particularly relevant [41]. Among health system administrators, who are entrusted with the challenge of offering equitable service delivery, it is similarly important to recognize that patient-centered factors such as risktaking preferences may underlie some of the observed differences in use of invasive medical procedures. Thus, future research focusing on cardiac patients' personality traits will be worth undertaking.

Our study has limitations. The sample was self-selected, the respondents were not representative of all patients in this inception cohort, they had survived for a minimum of one year following cardiac catheterization, and may have been somewhat healthier. It is thus is possible that survey responders over-represent the proportion of patients who have risk-prone attitudes. A second limitation is that risk attitudes were assessed one year following cardiac catheterization and at an undetermined period of time following treatment choice. However, the risk-attitude personality trait may be a relatively stable construct across the adult lifespan [42-44] and its association with survival outcomes was not affected by treatment choice in our study. Further, there were some limitations to the data. We did not consider risk attitudes in a domain-specific context as would otherwise be suggested [45]. A general rather than domain-specific mechanism for categorizing risk-taking attitudes was used and the patients were not interviewed regarding their assessment of risk associated with their treatment choice. Indeed, Weber et al.[45], concluded that risk-taking behaviour is associated with individuals' perceptions of the risk versus benefits of a particular activity (e.g., having cardiac surgery, riding a bicycle without a helmet, making a particular investment) rather than in their general attitudes toward risk. Further, we did not measure health goals of respondents. Thus, we can not relate our study findings to Prospect Theory. Finally, it is not possible to know what other potential personality traits or factors may have influenced this intriguing finding. Nevertheless, there was a range of attitudes portrayed in the responses to risk attitude questions from the Jackson Personality Inventory [31], gender differences were identified, and the analyses involving the risk-taking variable specified for this study have face validity and intriguing associations with process of care and outcomes.

Conclusion

The limitations notwithstanding, our study yields intriguing information regarding the potential associations between patients' risk-taking attitudes and aspects of their medical condition and care. Our findings reveal that there may be both positive and negative aspects to being 'riskprone' and individual personality traits may play an important role in health outcomes in cardiac care. Further validation of these findings and an awareness of these factors could help healthcare providers in the counseling of patients regarding decisions in their cardiac care [41]. Furthermore, such factors may be found to underlie some of the observed differences in use of invasive medical procedures.

Abbreviations

APPROACH: Alberta Provincial Project for Outcome Assessment in Coronary Heart Disease; CABG: Coronary Artery Bypass Graft; CHF: Congestive Heart Failure; CI: Confidence Interval; GI: Gastro-intestinal; HR: Hazard Ratio; MI: Myocardial Infarction; OR: Odds Ratio; PCI: Percutaneous Coronary Intervention; PVD: Peripheral Vascular Disease.

Competing interests

The authors declare that they have no competing interests.

Authors' contributions

All authors have contributed substantively to the development of this manuscript thus warrant inclusion as authors (conception-KMK, WAG; protocol development-KMK, CMN, MLK, WAG; data acquisition-CMN, MLK, WAG; data analysis and interpretation-CMN, WAG, KMK; manuscript development and/or critical appraisal-KMK, CMN, MLK, WAG). The authors have collectively approved the final manuscript.

Acknowledgements

APPROACH was initially funded with a grant from the W. Garfield Weston Foundation. The ongoing operation of this project has been made possible by funding from the Canadian Cardiovascular Outcomes Research Team (CCORT – see <u>http://www.ccort.ca</u>), a CIHR funded team grant initiative. APPROACH is also supported by the Province Wide Services Committee of Alberta Health and Wellness and the following industry sponsors: Merck Frosst Canada Inc., Roche Canada, Eli Lilly Canada Inc., Bristol-Myers Squibb, Philips Medical Systems Canada, Searle Pharmaceuticals, Boston Scientific Ltd and Cordis – A Johnson & Johnson Company. We appreciate support from the Calgary Health Region, Capital Health Authority, Libin Cardiovascular Institute and Mazankowski Heart Institute. We gratefully acknowledge cardiac catheterization laboratory personnel for their diligence in data collection and entry: Foothills Medical Center; Royal Alexandra Hospital; and the University of Alberta Hospital.

Members of the APPROACH Clinical Steering Committee: Edmonton – Dr. Ross Tsuyuki (chair); Dr. Wayne Tymchak; Dr. Michelle Graham; Dr. Arvind Koshal; Dr. Neil Brass: Calgary – Dr. Micheal Curtis; Dr. William A. Ghali; Dr. Merril L. Knudtson; Dr. Andrew Maitland; Dr. L. Brent Mitchell and Dr. Mouhieddin Traboulsi.

Dr. King is supported by a Health Scholar Award from the Alberta Heritage Foundation for Medical Research. Dr. Norris is supported by a New Investigator Award from the Canadian Institutes of Health Research. Dr. Knudtson receives partial support from the Libin Trust Fund. Dr. Ghali is supported by a Government of Canada Research Chair in Health Services Research and by a Senior Health Scholar award from the Alberta Heritage Foundation for Medical Research.

No funders had a role in conducting the study or preparing this manuscript.

References

- King KM, Ghali WA, Faris PD, Curtis MJ, Galbraith PD, Graham MM, Knudston ML: Sex differences in outcomes after cardiac catheterization. Effect modification by treatment strategy and time. JAMA 2004, 291:1120-1125.
- Roger VL, Farkouh ME, Weston SA, Reeder GS, Jacobsen SJ, Zinsmeister AR, Yawn BP, Kopecky SL, Gabriel SE: Sex differences in evaluation and outcome of unstable angina. JAMA 2000, 283:646-652.
- Miller TD, Roger VL, Hodge DO, Hopfenspirger MR, Bailey KR, Gibbons RJ: Gender differences and temporal trends in clinical characteristics, stress test results and use of invasive procedures in patients undergoing evaluation for coronary artery disease. J Am Coll Cardiol 2001, 38:690-697.
- lezzoni Ll, Ash AS, Shwartz M, Mackiernan YD: Differences in procedure use, in-hospital mortality, and illness severity by gender for acute myocardial infarction patients. Med Care 1997, 35:158-171.
- Vaccarino V, Parsons L, Every NR, Barron HV, Krumholz HM: Sexbased differences in early mortality after myocardial infarction. N Engl J Med 1999, 341:217-125.
- Malenka DJ, O'Connor GT, Quinton H, Wennberg D, Robb JF, Shubrooks S, Kellett MA Jr, Hearne MJ, Bradley WA, VerLee P: Differences in outcomes between women and men associated with percutaneous transluminal coronary angioplasty. Circ 1996, 94(supl II):II-99-II-104.
- Vaccarino V, Abramson JL, Veledar E, Weintraub WS: Sex differences in hospital mortality after coronary artery bypass surgery: evidence for a higher mortality in younger women. *Circ* 2002, 105:1176-1181.
- Abramson JL, Veledar E, Weintraub WS, Vaccarino V: Association between gender and in-hospital mortality after percutaneous coronary intervention according to age. Am J Cardiol 2003, 91:968-971.
- 9. Cline SL, vonDerLohe E, Newman MM, Groh WJ: Factors associated with poor survival in women experiencing cardiac arrest in a rural setting. *Heart Rhythm* 2005, **2:**492-496.
- LaVeist TA, Arthur M, Morgan A, Rubinstein M, Kinder J, Kinney LM, Plantholt S: The cardiac access longitudinal study. A study of access to invasive cardiology among African American and White patients. J Am Coll Cardiol 2003, 41:1159-1166.
- Rothenberg BM, Pearson T, Zwanziger J, Mukamel D: Explaining disparities in access to high-quality cardiac surgeons. Ann Thorac Surg 2004, 78:18-25.
- Ford ES, Cooper RS: Implications of race/ethnicity for health and health care use. Racial/ethnic differences in healthcare utilization of cardiovascular procedures: A review of the evidence. *Health Service Res* 1995, 30:237-252.
- 13. Pilote L, Joseph L, Belisle P, Penrod J: Universal health insurance coverage does not eliminate inequites in access to cardiac

procedures after acute myocardial infarction. Am Heart J 2003, 146:1030-1037.

- Alter DA, Iron K, Austin PC, Naylor CD, for the SESAMI Study Group: Socioeconomic status, service patterns and perceptions of care among survivors of acute myocardial infarction. *JAMA* 2004, 291:1100-1107.
- Alter DA, Naylor CD, Austin P, Tu JV: Effects of socioeconomic status on access to invasive cardiac procedures and on mortality after acute myocardial infarction. N Engl J Med 1999, 341:1359-1367.
- Alter DA, Naylor CD, Austin PC, Chan BTB, Tu JV: Geography and service do not explain socioeconomic gradients in angiography use after acute myocardial infarction. CMAJ 2003, 168:261-264.
- Havranek EP, Wolfe P, Masoudi FA, Rathore SS, Krumholz HM, Ordin DL: Provider and hospital characteristics associated with geographic variation in the evaluation and management of elderly patients with heart failure. Arch Intern Med 2004, 164:1186-1191.
- Wennberg DE, Kellett MA, Dickens JD, Malenka DJ, Keilson LM, Keller RB: The association between local diagnostic testing intensity and invasive cardiac procedures. JAMA 1996, 75:1161-1164.
- Birkmeyer JD, Sharp SM, Finlayson SR, Fisher ES, Wennberg JE: Variation profiles of common surgical procedures. Surgery 1998, 124:917-923.
- Schecter AD, Goldschmidt-Clermont PJ, McKee G, Hoffeld D, Myers M, Velez R, Duran J, Schulman SP, Chandra NG, Ford DE: Influence of gender, race, and education on patient preferences and receipt of cardiac catheterization among coronary care unit patients. Am J Cardiol 1996, 78:996-1001.
- King KM, Thomlinson E, Sanguins J, LeBlanc P: Men and women managing coronary artery disease risk: Urban-rural contrasts. Soc Sci Med 2006, 62:1091-1102.
- Whittle J, Conigliaro J, Good CB, Josiak M: Do patient preferences contribute to racial differences in cardiovascular procedure use? J Gen Intern Med 1997, 12:267-273.
- Prosser LA, Kuntz KM, Bar-Or A, Weinstein MC: The relationship between risk attitude and treatment choice in patients with relapsing-remitting multiple sclerosis. *Med Decis Making* 2002, 22:506-513.
- 24. Ayanian JZ, Epstein AM: Attitudes about treatment of coronary heart disease among women and men presenting for exercise testing. J Gen Intern Med 1997, 12:311-314.
- Frewer LJ: Public risk perceptions and risk communication. In Risk Communication and Public Health Edited by: Bennett P, Calman K. Oxford: Oxford University Press; 1999:20-33.
- 26. Kahneman D, Tversky A: **Prospect Theory: An analysis of deci**sion under risk. *Econometrica* 1979, 67:263-291.
- Verhoef LCG, DeHaan AFJ, Van Daal WAJ: Risk attitude in gambles with years of life: Empirical support for Prospect Theory. Med Decis Making 1994, 14:194-199.
- Jackson DN: Interpreter's guide to the Jackson Personality Inventory. In Advances in Psychological Assessment Edited by: McReynolds P. San Francisco: Jossey-Bass; 1978:1-41.
- Rathore SS, Norris CM, Galbraith DP, Ghali WL, Knudtson MK: Correlates of coronary revascularization refusal in a populationbased cardiac catheterization cohort. *Circ* 2003, 108:IV-610.
- Rosen AB, Tsai JS, Downs SM: Variations in risk attitude across race, gender, and education. Med Decis Making 2003, 23:511-517.
- Ghali WA, Knudtson ML, for the APPROACH Investigators: Overview of the Alberta Provincial Project for Outcome Assessment in Coronary Heart Disease. Can J Cardiol 2000, 16:1225-1230.
- 32. Jackson DN: Jackson Personality Inventory Manual. Goshen: Research Psychologists Press; 1975.
- Bennett P: Understanding responses to risk: Some basic findings. In Risk Communication and Public Health Edited by: Bennett P, Calman K. Oxford: Oxford University Press; 1999:3-19.
- 34. Rettinger DA, Hastie R: **Content effects on decision making.** Organiz Behav Human Decision Process 2001, **85:**336-359.
- 35. Beach LR: Image theory: Decision Making in Personal and Organizational Contexts. Chichester: Whiley & Sons; 1990.
- Pennington N, Hastie R: A theory of explanation-based decision making. In Decision making in action: Models and methods Edited by:

Klein G, Orasanu J, Calderwood R, Zsambok CE. Norwood: Ablex; 1993:188-204.

- Jacobs LA: An analysis of the concept of risk. Can Nurs 2000, 23:12-19.
- 38. Shattell M: Risk: A concept analysis. Nurs Forum 2004, 39:11-17.
- Lantz PM, Lynch JW, House JS, Lepkowski JM, Mero RP, Musick MA, Williams DR: Socioeconomic disparities in health change in a longitudinal study of US adults: The role of health-risk behaviors. Soc Sci Med 2001, 53:29-40.
- Entwistle VA, Watt IS: Patient involvement in treatment decision-making: The case for a broader conceptual framework. Pat Educ Counsel 2006, 63:268-278.
- 41. O'Connor AM, Graham ID, Visser A: Implementing shared decision making in diverse health care systems: The role of patient decision aids. *Patient Educ Counsl* 2005, **57:**247-9.
- Sanfrey A, Hastie R: Judgment and decision making across the adult life-span: A tutorial review of psychological research. In Cognitive Aging: A Primer Edited by: Park D, Schwarz N. Philadelphia: Psychology Press; 2000:253-273.
- 43. Reio TG, Choi N: Novelty seeking in adulthood: Increases accompany decline. J Genetic Psychol 2004, 165:119-133.
- Wentworth N, Witryol SL: Curiosity, exploration and novelty seeking. In Well-being: Positive Development Across the Life Course Edited by: Bornstein MH, Davidson L, Keyes DLM, Moore KA. Mahway: Erlbaum; 2003:281-294.
- Weber EU, Blais AR, Betz NE: A domain-specific risk-attitude Scale: Measuring risk perceptions and risk behaviors. J Behav Decis Making 2002, 15:263-90.

Pre-publication history

The pre-publication history for this paper can be accessed here:

http://www.biomedcentral.com/1471-2261/9/36/prepub

